DEUTSCHE EuroShop

Initiative Immobilien-Aktie

Frankfurt, 25 October 2007







Shopping Centers

Financials

Shopping Center Share

Equity Story



- Deutsche EuroShop is Germany's only public company that invests solely in shopping centers.
- Shopping centers are attractive investments because of
 - continuously positive development of rents
 - stable long term growth
 - prime locations
 - high quality standards

Pure Player

At a Glance

- locations – 12 in Germany, 2 in Poland and one each in Austria, Hungary
- 16 shopping centers on high street and in established

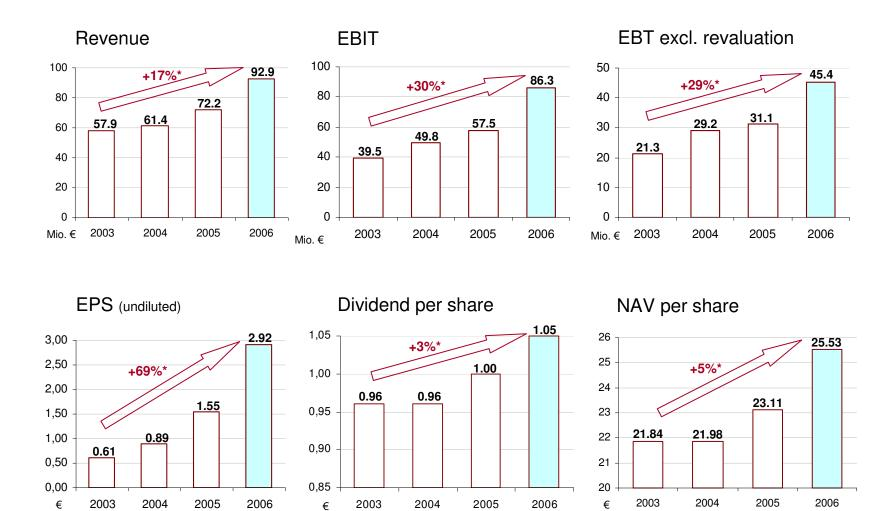
Lettable space	approx. 643,000 sqm
Retail shops	approx. 1,650
Market value	approx. €2.6 billion
Rents per year	€162 million
Occupancy rate	> 99%

Professional center management by ECE, the European market leader in this industry



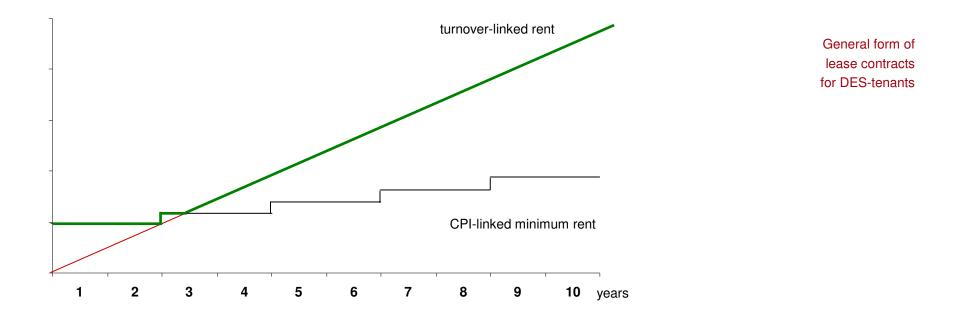
16 Centers: 14 in operation 2 in the pipeline





Lease System I





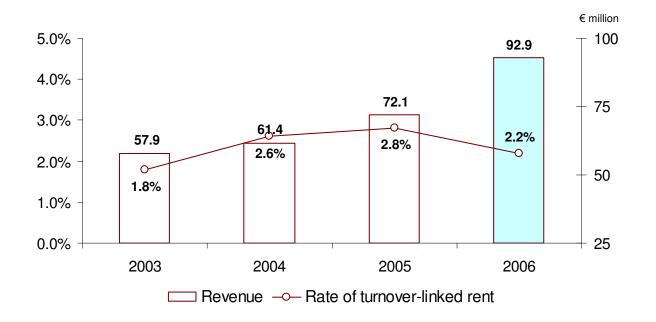
- Lease standards:
 - 10 years lease only
 - no break-up option
 - turnover-linked rents
 - minimum rents are CPI-linked, upwards only

Participation in sales growth of retail industry

Lease System II



- avg. rent per sqm and year: €250
- avg. turnover per sqm and year: €4,000*
- Rent-to-sales-ratio: 6.5-8.5%
- weighted maturity of rental contracts: >8 years



Targets

- Long term net asset value enhancement
- "buy & hold"-strategy
- Stable and attractive dividends
 "After-tax" dividend yield: currently 3.9%
- Investment-focus: Germany and up to 25% Europe
- Portfolio expansion by 10% per year
 - by acquisition of new shopping centers
 - by increasing existing amounts of holdings

Main focus on NAV and dividend

Continuous growth







Shopping Centers

Financials

Shopping Center Share









	Main-Taunus-Zentrum	Rhein-Neckar-Zentrum	Altmarkt-Galerie
Location	Frankfurt	Viernheim	Dresden
Investment	43.1%	99.9%	50.0%
Lettable space sqm	103,400	63,600	44,500
Parking	4,000	3,800	500
Number of shops	approx. 100	approx. 100	approx. 110
Occupancy rate	100%	100%	99%
Catchment area	approx. 2.2 m. inhabitants	approx. 1.4 m. inhabitants	approx. 1.0 m. inhabitants
Opening / refurbishm.	1964 / 2001-2004	1972 / 2000-2003	2002





	Phoenix-Center	Allee-Center	Forum
Location	Hamburg	Hamm	Wetzlar
Investment	50.0%	87.7%	65.0%
Lettable space sqm	39,200	35,100	34,300
Parking	1,600	1,300	1,700
Number of shops	approx. 110	approx. 80	approx. 110
Occupancy rate	97%	100%	100%
Catchment area	approx. 0.6 m. inhabitants	approx. 0.6 m. inhabitants	approx. 0.5 m. inhabitants
Opening / refurbishm.	2004	1992 / 2002-2003	2005





	Rathaus-Center	City-Galerie	City-Point
Location	Dessau	Wolfsburg	Kassel
Investment	94.9%	89.0%	40.0%
Lettable space sqm	30,600	30,000	29,500
Parking	850	800	220
Number of shops	approx. 80	approx. 90	approx. 60
Occupancy rate	98%	100%	100%
Catchment area	approx. 0.5 m. inhabitants	approx. 0.3 m. inhabitants	approx. 0.8 m. inhabitants
Opening	1995	2001	2002





	City-Arkaden	Stadt-Galerie	Stadtgalerie
Location	Wuppertal	Hameln	Passau
Investment	72.0%	94.9%	75.0%
Lettable space sqm	28,700	25,000	27,500
Parking	650	500	500
Number of shops	approx. 85	approx. 90	approx. 90
Occupancy rate	100%	approx. 95%	approx. 70%
Catchment area	approx. 0.7 m. inhabitants	approx. 0.4 m. inhabitants	approx. 0.4 m. inhabitants
Opening / refurbishm.	2001 / 2004	Spring 2008	Autumn 2008





	City Arkaden	Árkád	Galeria Dominikanska
Location	Klagenfurt, Austria	Pécs, Hungary	Wroclaw, Poland
Investment	50.0%	50.0%	33.3%
Lettable space sqm	36,700	35,200	32,800
Parking	880	850	900
Number of shops	approx. 120	approx. 130	approx. 100
Occupancy rate	100%	100%	100%
Catchment area	approx. 0.4 m. inhabitants	approx. 0.5 m. inhabitants	approx. 1.0 m. inhabitants
Opening	2006	2004	2001





Location	Galeria Bałtycka Gdansk, Poland
Investment	74.0%
Lettable space sqm	47,200
Parking	1,000
Number of shops	approx. 200
Occupancy rate	100%
Catchment area	approx. 1.2 m. inhabitants
Opening	October 4, 2007




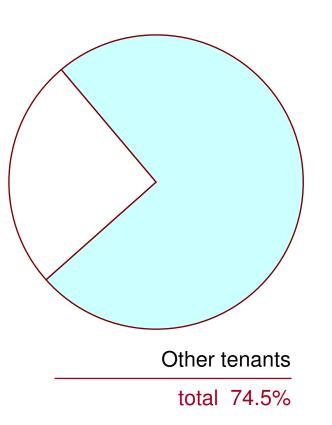
	Total Germany	Total Europe	Total Deutsche EuroShop
Lettable space sqm	491,400	151,900	643,300
Parking	16,420	3,630	20,050
Number of shops	1,105	550	1,655
Occupancy rate*	99%	100%	99%
Catchment area	9.4 m. inhabitants	3.1 m. inhabitants	12.5 m. inhabitants









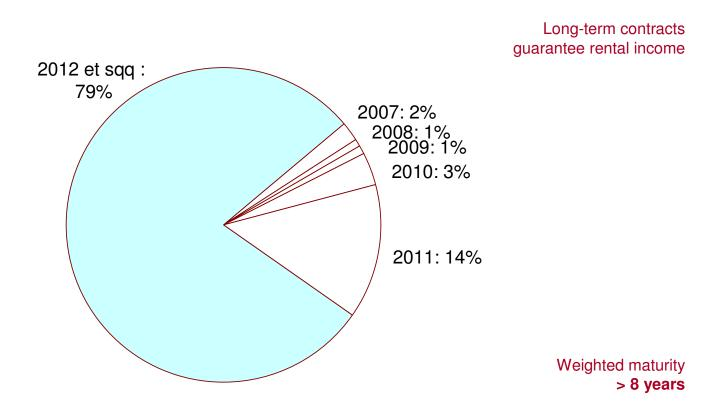




*in % of total rents; not including Hameln, Passau and Gdansk as at December 31, 2006

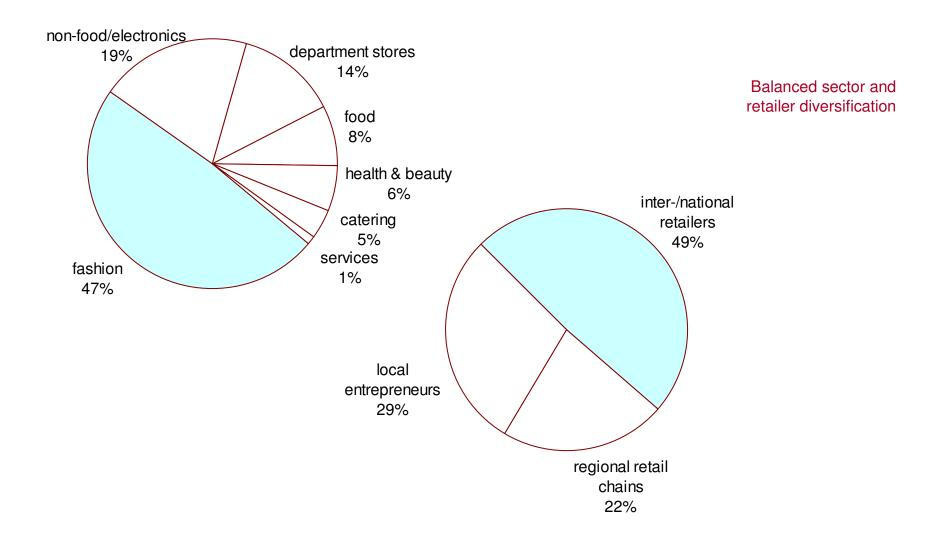
Maturity Distribution of Rental Contracts*





*as % of rental income – not including Hameln, Passau and Gdansk as at December 31, 2006





*in % of lettable space; not including Hameln, Passau and Gdansk as at December 31, 2006





Shopping Centers

Financials

Shopping Center Share



€ million	01.01 30.06.2007	01.01 30.06.2006	+/-
Revenue	45,643	45,876	-1%
EBIT	37,786	39,030	-3%
Net finance costs	-19,711	-19,187	-3%
EBT	18,229	28,054	-35%
Consolidated profit	13,505	23,882	-43%
Earnings per share (€)*	0.79	1.39	-43%

	30.06.2007	31.12.2006	+/-
Equity	777,112	796,276	-2%
Minorities	101,440	101,642	0%
Liabilities	839,455	797,286	5%
Total assets	1,815,757	1,796,213	1%
Equity ratio (%)**	48.4	50.0	
Gearing (%)	107	100	
Cash and cash equivalents	77,559	96,902	-20%

*undiluted/**incl. minorities

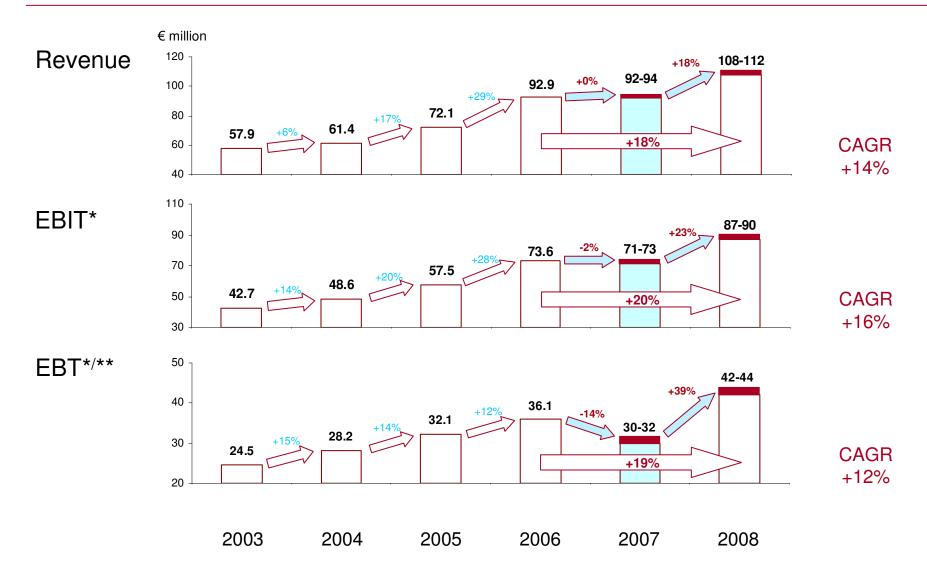


in € thousand	30.06.2007	31.12.2006	+/-
Non-current assets	1,701,035	1,652,890	48,145
Current assets	114,722	143,323	-28,601
Total assets	1,815,757	1,796,213	19,544
Total equity Equity Minorities	777,112 101,440	796,276 101,642	-19,164 -202
Non-current liabilities	792,446	752,503	39,943
Deferred tax liabilities	85,794	81,158	4,636
Current liabilities	58,965	64,634	-5,669
Total equity and liabilities	1,815,757	1,796,213	19,545

in € thousand	01.01 30.06.2007	01.01 30.06.2006	+/-
Revenue	45.643	45.876	-1%
Other operating income	565	1.477	
Property operating and management costs	-6.410	-6.505	
Other operating expenses	-2.012	-1.818	
EBIT	37.786	39.030	-3%
Net interest expense	-18.316	-18.241	
Income from investments	206	587	
Profit attributable to limited partners	-1.601	-1.533	
Net finance costs	-19.711	-19.187	-3%
Measurement gains/losses	154	8.211	
EBT	18.229	28.054	-35%
Taxes	-4.724	-4.173	
Consolidated profit	13.505	23.882	-43%

Forecast 2007/2008





*adjusted for one-time proceeds from disposals/**excluding measurement gains and losses



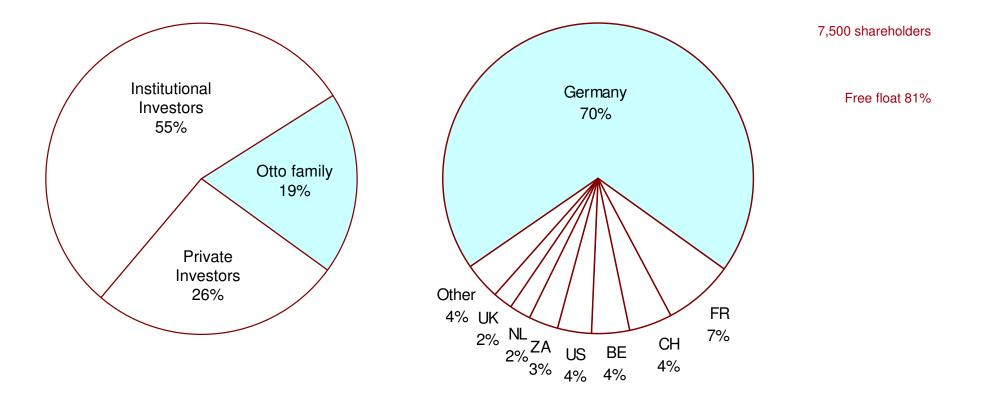
Shopping Centers

Financials

Shopping Center Share

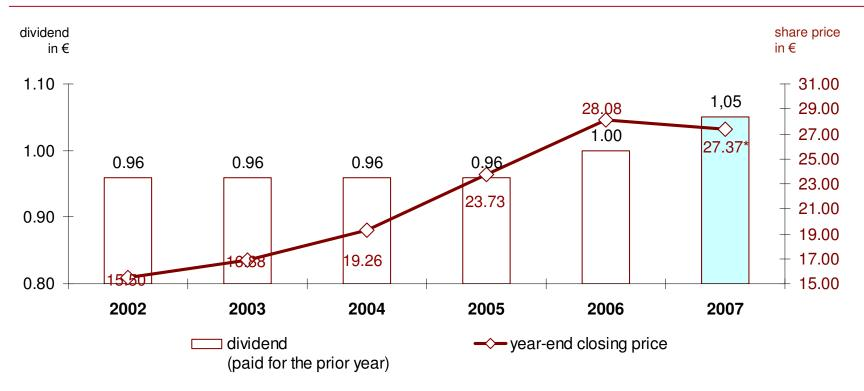






Performance



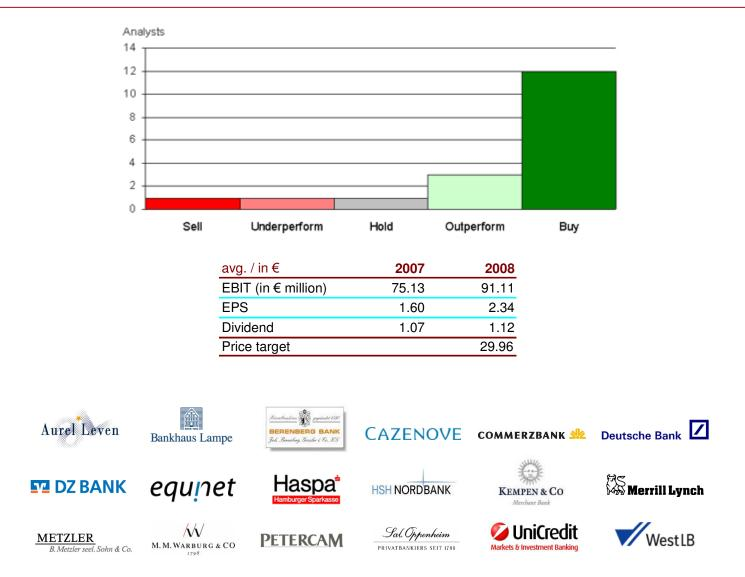


5 years performance:

*Status: October 12, 2007

Analysts' Consensus









Shopping Centers

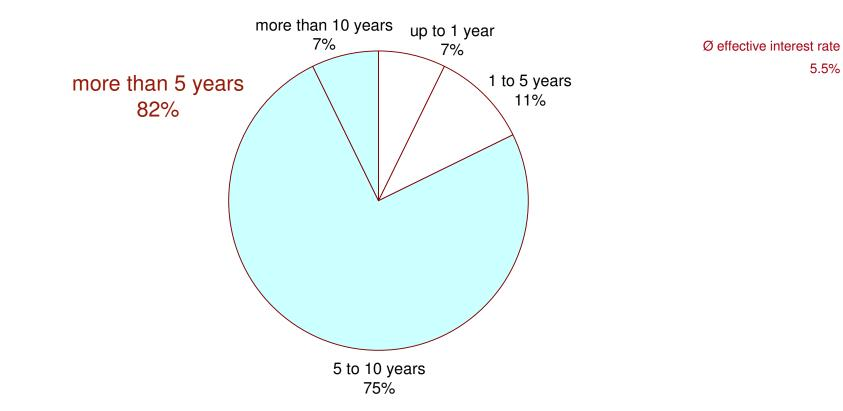
Financials

Shopping Center Share



Listed since	02.01.2001
Nominal capital	€34,374,998
Outstanding shares	34,374,998
Class of shares	Registered shares
Dividend 2006 (22.06.2007)	€1.05
52W High	€30.68
52W Low	€23.02
Share price (12.10.2007)	€27.37
Market capitalisation	€941 million
avg. turnover per day 2007	110,000 shares
Indices	MDAX, EPRA, GPR, MSCI Small Cap
Official market	Prime Standard Frankfurt and XETRA
OTC market	Berlin-Bremen, Düsseldorf, Hamburg, Hanover, Munich und Stuttgart
ISIN	DE 000 748 020 4
Ticker	DEQ, Reuters: DEQGn.DE
Market makers	Close Brothers Seydler, WestLB





Status: December 31, 2006



2007

2008

- **25.-26.10**. Real Estate Share Initiative, Frankfurt
- 09.11. Interim report Q1-3 2007
- 12.11. Roadshow Paris, Berenberg Bank
- **13.11**. Roadshow Amsterdam, Kempen & Co.
- 14.11. Roadshow Stuttgart, equinet
- 15.11. Roadshow Helsinki, M.M. Warburg
- 15.11. WestLB Deutschland Conference, Frankfurt
- 28.11. UBS Global Real Estate Conference, London

- 23.01. CA Cheuvreux German Corporate Conference, Frankfurt
- 27.-28.02. HSBC Trinkaus Real Estate Conference, Frankfurt
- **19.06.** General Annual Meeting, Hamburg

Contact



Deutsche EuroShop AG

Patrick Kiss / Nicolas Lissner Investor & Public Relations Oderfelder Straße 23 20149 Hamburg



Tel. +49 (40) 41 35 79 - 20 / -22 Fax +49 (40) 41 35 79 - 29 E-Mail: ir@deutsche-euroshop.com Web: www.deutsche-euroshop.com

Important Notice: Forward-Looking Statements

Statements in this presentation relating to future status or circumstances, including statements regarding management's plans and objectives for future operations, sales and earnings figures, are forward-looking statements of goals and expectations based on estimates, assumptions and the anticipated effects of future events on current and developing circumstances and do not necessarily predict future results.

Many factors could cause the actual results to be materially different from those that may be expressed or implied by such statements.

Deutsche EuroShop does not intend to update these forward-looking statements and does not assume any obligation to do so.